

#### **Fund facts**

as at December 31, 2022

Asset class: Foreign equity

Fund code: LAEM

Asset category: U.S. equity Fund inception date: July 1998 Segregated fund size: \$243.79 million Underlying fund: Canada Life US All Cap

Growth Fund


Underlying fund size: \$1.23 billion

# **Total fund operating expenses**

2021	2020	2019
0.073%	0.064%	0.064%

## **Volatility meter**

The fund has average volatility relative to all asset classes.



The fund is more volatile than the average within the fund's asset class.

# **Equity style and capitalization** overview

	Value	Blend	Growth
Large			•
Mid			
Small			

The fund is invested in large-capitalization, growth stocks on average.

#### Investment manager

**Putnam Investments** 

#### Investment management style

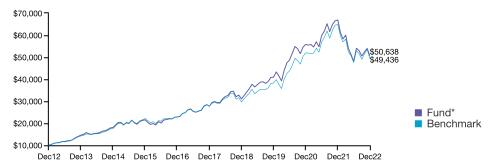
The Fund manager constructs a US Growth portfolio by combining a top-down thematic perspective with bottom-up fundamental research. The Fund is broadly diversified across all sectors. Industry and sector allocations are determined through thematic views and fundamental security analysis. The Fund will invest in stocks in the US.

#### **Fund objective**

The Fund seeks to provide long-term capital growth by investing primarily in US equities.

# Historical performance as at December 31, 2022

This graph shows how a \$10,000 investment in this fund, on December 17, 2012 would be worth \$50,638 on December 16, 2022; compared to the benchmark which would be worth \$49,436 over that time period. Benchmark: 100% Russell 3000 Growth Index



#### Compound returns as at December 31, 2022

	3 mth	1 year	2 year**	3 year**	4 year**	5 year**	10 year**
Fund*	0.17%	-24.36%	-4.77%	7.36%	12.99%	12.78%	17.61%
Benchmark	0.89%	-23.80%	-2.49%	8.90%	13.61%	12.19%	17.33%

<sup>\*\*</sup> Stated on an annualized basis

# Calendar year returns

	YTD	2021	2020	2019	2018	2017
Fund*	-24.36%	19.90%	36.43%	31.71%	11.96%	21.55%
Benchmark	-23.80%	24.78%	35.84%	28.98%	6.70%	21.07%

Any performance shown prior to the fund's inception date is that of the underlying fund and is considered representative of this fund's performance.

94.4%

3.1%

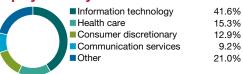
2.4%

0.1%

#### Composition

■ Foreign equity ■ Cash and equivalents Canadian equity Other

## **Equity industry**



Microsoft Corp.	9.6%
Apple Inc.	9.2%
Amazon.com Inc.	3.9%
UnitedHealth Group Inc.	3.8%
Alphabet Inc. Cap Stk Cl C	3.6%
Mastercard Inc. Cl A	3.3%

Top holdings as at December 31, 2022

Total	43.3%
Costco Wholesale Corp.	2.2%
Eli Lilly & Co.	2.2%
Visa Inc. Com CI A	2.5%
NVIDIA Corp.	3.0%

# Geographic split



Fund reports are produced by Transmission Media. Canada Life and design are trademarks of The Canada Life Assurance Company. The investment funds described in this report are Canada Life segregated funds. The fund operating expenses shown do not include applicable taxes. The indicated fund performance reflects changes in unit value and reinvestment of all distributions and is after deduction of all fund operating expenses and applicable taxes, but before deduction of investment management fees and applicable taxes. The historical performance shown is that of the Canada Life segregated fund or the underlying third-party fund. Past performance doesn't indicate future performance. For more information on the fund, call us at 1-800-724-3402.